
Welcome home.





Ca la Ola is situated in the residential complex Las Olas. The stay has a private parking space located under the building which is accessible by a car elevator.

Getting home.



Las Olas

The building Las Olas is located at the beginninig of the shopping street Calle Calatayud, opposite the bakery and Pineda shop.



Parking

Las Olas is accessible from the main street. In summer season the street might be closed of with a post. You can easily pass it by car.



Garage

The garage is accessible by car elevator. Place your car in front of the garage door. The keys to access the garage, the building Las Olas and Ca la Ola are in the keybox.

Keybox

The keybox is marked with a 6 and is located at the main entrance of the building. The entrance is on the left hand side of the parking entrance. The code to open the keybox was sent to you prior to arrival.

CA LA OLA | YOUR MEDITERRANEAN STAY

Getting home.



Entrance

Open the garage door with the **orange key**. Turn the key to the right. The light will switch to red. Take the key out and wait for the doors to open. Enter the elevator and press -1.



Parking


The parking place is number 2. This is the second parking space from the right and marked with a 2 on the wall.

Take the stairs or elevator to level 2 for entering Ca la Ola.



Las Olas

The main entrance of the building Las Olas is accessible with the **pink key.**



Elevator

When using the elevator to descend to the parking space, you need a key. Place the **green key** in the lock of -1 and turn to the right. The light will turn green. Take the key out.


CA LA OLA | YOUR MEDITERRANEAN STAY

Getting home.



Ca la Ola

The **black key** is for the apartment Ca la Ola. It's located on the second floor (press 2 in the elevator) and has house number 6. An extra set of keys is inside.



Entrance

Doors

The hall of Ca la Ola is separated by a room divider. Please **open the door** and fix it with the hook when bringing your suitcases in. This in order to keep the walls tidy.

You don't need any keys to leave Ca la Ola. But keep in mind to bring the keys with you to:

- Enter the building Las Olas
- Enter Ca la Ola
- Use the car elevator
- Descend with the elevator to parking level

Please keep in mind:

- The **orange key** can only be used in the **car elevator**. The **green key** can only be used in the **person elevator**
- When checking out, please leave the keyset with the orange key in the keybox